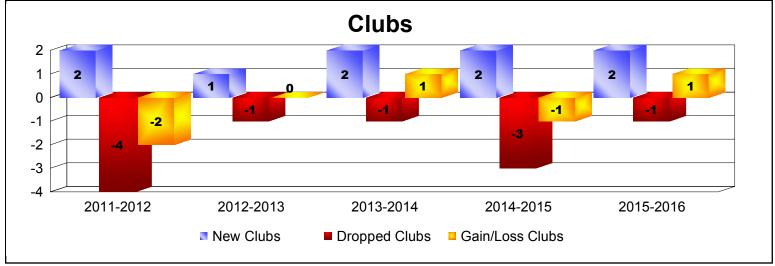
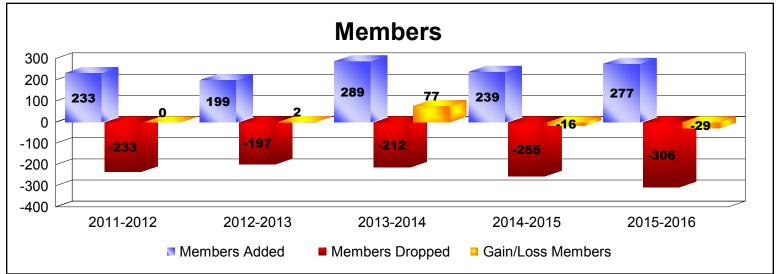
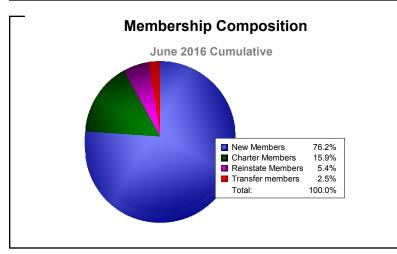
District O 2

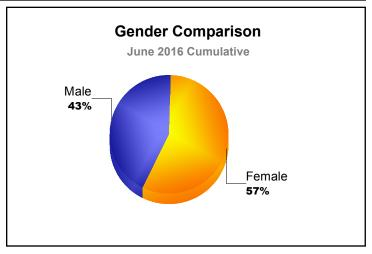
As of June 2016 Cumulative

Year	New Clubs	Dropped Clubs	Gain/ Loss Clubs	New Members	Charter Members	Reinstate Members	Transfer Members	Total Member Added	Total Members Dropped	Gain/ Loss Members
2011-2012	2	-4	-2	178	51	4	0	233	-233	0
2012-2013	1	-1	0	162	35	2	0	199	-197	2
2013-2014	2	-1	1	222	56	7	4	289	-212	77
2014-2015	2	-3	-1	192	44	1	2	239	-255	-16
2015-2016	2	-1	1	211	44	15	7	277	-306	-29
Average	2	-2	0	193	46	6	3	247	-241	7









MBR0065 Page 1 of 1 9/15/2016 10:42:11AM